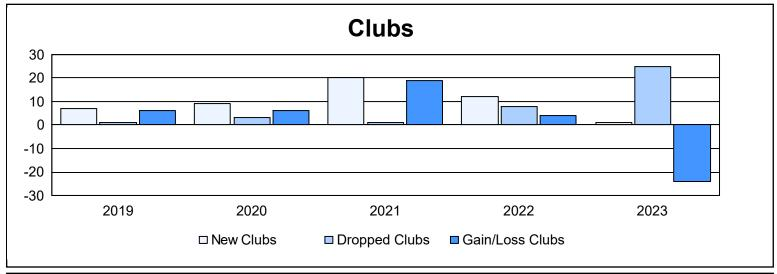
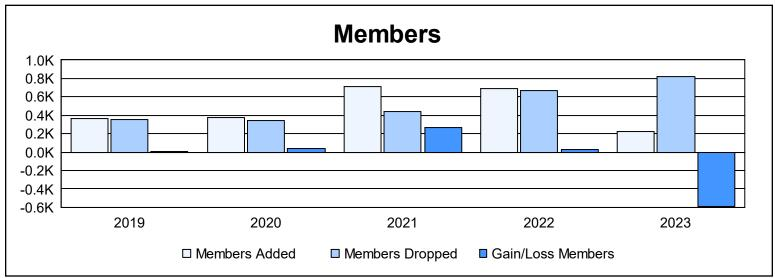
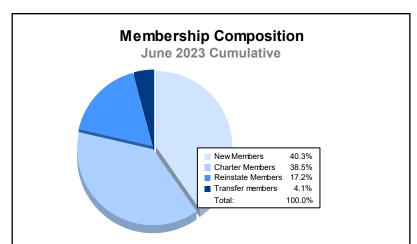
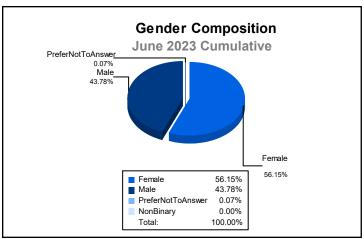
District M 1 As of June 2023 Cumulative

Year	New Clubs	Dropped Clubs	Gain/ Loss Clubs	New Members	Charter Members	Reinstate Members	Transfer Members	Total Member Added	Total Members Dropped	Gain/ Loss Members
2018-2019	7	1	6	188	166	3	5	362	356	6
2019-2020	9	3	6	146	197	28	3	374	338	36
2020-2021	20	1	19	283	394	32	0	709	437	272
2021-2022	12	8	4	324	330	30	9	693	663	30
2022-2023	1	25	-24	89	85	38	9	221	816	-595
Average	10	8	2	206	234	26	5	472	522	-50









MBR0065 Page 2 of 2 8/7/2023 3:45:47PM